







PRODUCT DESCRIPTION

Modco Modular Display 26 is a three-dimensional 15' x 10' pre-designed exhibit booth. Stylish and lively, this booth is built using tool-free perforated modular aluminum frames. Both Modco and a Louver frame are connected using tooless pin connectors. Perforations are completely covered for a flawless finish.

DISPLAY DIMENSIONS	117.375"W X 96.25"H X 17"D	
GRAPHIC SIZES	SIZE	QTY
	40.05"W x 96.25"H	4
	79.11"W x 96.25"H	4
	20.5"W x 96.25"H	4
	TOTAL	12

GRAPHIC MATERIAL

Stretch Fabric w/ Integrated Block Out

GRAPHIC FINISHING

Silicone beading is sewn around the perimeter of the fabric graphic. Silicone beading is hidden from view once installed.

DISPLAY CONSTRUCTION

Aluminum frame and components

SHIPPING WEIGHTS & DIMENSIONS (FREIGHT

ONLY)		
Shipping Weight	479lbs	
Shipping Dimensions	96"L x 40"W x 15"H	

GRAPHIC TURN AROUND TIME

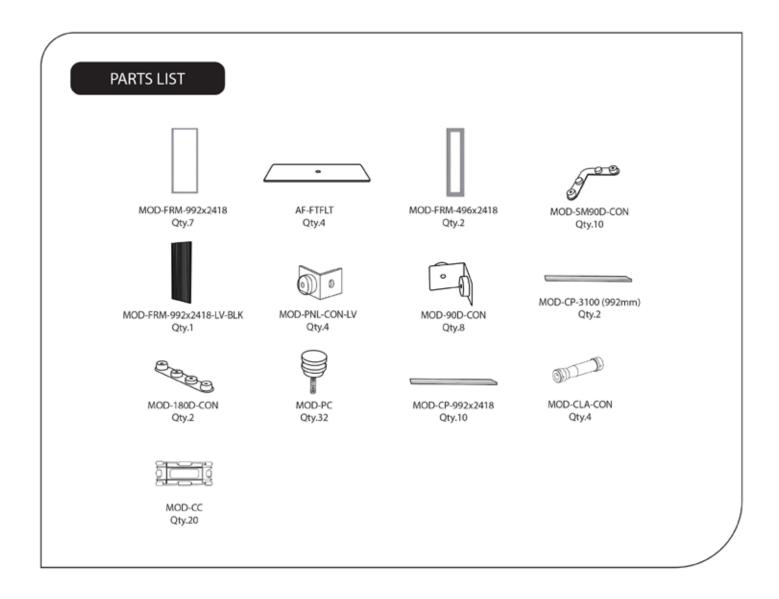
6 business days after proof approval

AVAILABILITY | PFC / MX



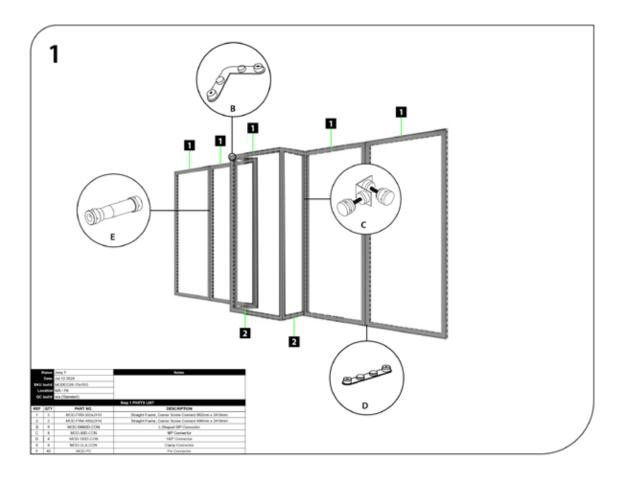


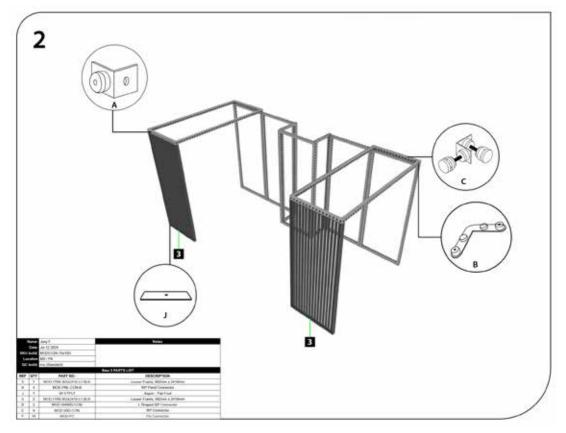
PARTS REFERENCE





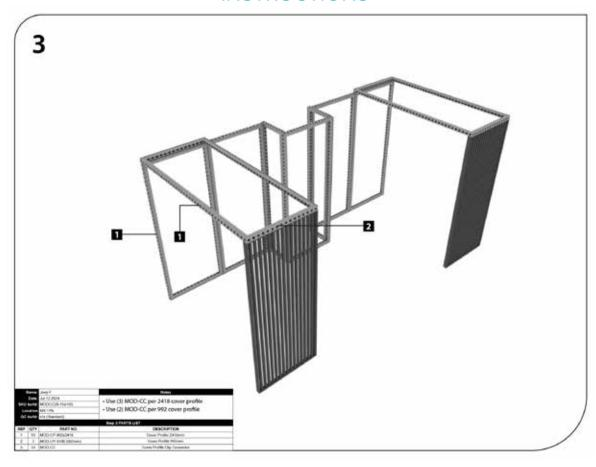
INSTRUCTIONS





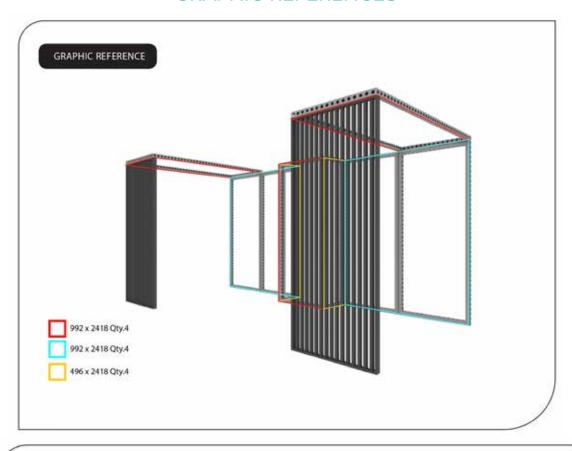


INSTRUCTIONS





GRAPHIC REFERENCES







Place graphic over the front of the frame.



Begin inserting SEG beading at each corner.



Insert the silicone beading with the fabric folded over. The silicone beading should not be exposed.



Using your fingers, push both fabric and silicone beading completely into the extrusions channel.



Continue to push in the remaining silicone beading on each side.



Check the perimeter of the frame for any excess beading that haun't been pushed in. Graphic should be taut.