





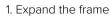







## SET UP INSTRUCTIONS







2. Lock the connectors



3. Zip top fabric cover closed




4. Clip edge lights to bottom X rods & connect Y-cables to lights & transformer



5. Attach front and back graphics to velcro strips around frame



Back graphic installed



\*Remove both front and back graphics before collapsing and storing frame\*